Contact us for a

Free product demonstration

Request a quote

Users in my region

Other

E-mail info@seca.com

Practice/institution

I prefer to be contacted:

Street address

Phone

Ş

201

demonstration and offer.

We will be happy to personally demonstrate to you how you can profit from the seca 287 ultrasonic measuring station. We will approve all of the seca 287 ultrasonic station. measuring station. We will answer all of your questions and show how you can most effectively integrate the device into your medical practice. To schedule an appointment, complete the form below and return to seca via email or fax.

| product demonstration | | |
|---|------------------------------------|----------|
| Yes, I would like a free demonstration of the set | 287 ultrasonic measuring station | |
| at my location. | a 207 ultrasonic measuring station | |
| | | |
| est a quote | | |
| Yes, please send me a free and non-binding pe | rsonal offer for (quantity) | |
| seca 287 ultrasonic measuring station(s). | | |
| in my region | | |
| Yes, I would like to make contact with a seca 2 | 87 ultrasonic measuring station | |
| user near my location. | | |
| | | |
| Yes, I would like to speak with you at the next t | rade show / congress. | |
| Call me about scheduling an appointment. | - | |
| Yes, please contact me regarding | | |
| | | |
| | | |
| | | |
| | | 21 |
| | | |
| eseca.com | Fax +49 40 20 00 00 50 | No. |
| | | |
| | | |
| | | |
| tion | Contact | |
| | | |
| | Postal code, city | 2 |
| | F | <u> </u> |
| | E-mail | |
| ontacted: by phone | by e-mail | |
| | | |

Precision for health

seca gmbh & co. kg • Hammer Steindamm 3-25 • 22089 Hamburg • Germany Telephone +49 40 20 00 00 0 • Fax +49 40 20 00 00 50 • info@seca.com • www.seca.com

Intelligently precise.

seca ultrasonic



Precision fo

Technology that automatically



03 •

Accuracy Ultrasonic Sensors

Measures with sound.

Breaks through technical boundaries.

improves your work.

<mark>. .</mark>

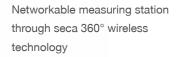
2

Maximum speed

Independent measuring process in just a few seconds with the assistance of the voice guidance and user-friendly product design

The white LED light on the measuring head signals readiness for measurement

• Ultimate flexibility



All measured values can be wirelessly transmitted into EMR systems



The optional wireless printer is easy to mount

Individual patient printout possible with seca directprint

• Superior quality



Robust and very durable construction with column elements made of aluminum



Non-slip tread made of easy-to-clean safety glass



Scale with 300 kg capacity and 50 g fine graduation


The measuring process –

simple and fully automatic.


he seca 287 ultrasonic measuring station offers fully automatic measuring and was designed to be user-friendly for convenient use. An included informational poster explains the step-by-step process. Voice guidance can be optionally selected and there is a sticker directly on the measuring station that illustrates the correct stance and posture. This makes it easy for the patient to use without any assistance from the nursing staff. In addition, the touchscreen display keylock function ensures that you can always rely on an accurate measuring process.

Step 1

Step 2



The starting point: The measuring process automatically starts when the patient steps on the measuring station.




The measurement: Weight, height, and BMI are measured in seconds while the patient is standing straight and still. The patient can step off of the measuring station.





The results: Immediately after the measuring process the patient can obtain the results via voice output, visual display, printout via wireless printer or seca directprint. They can also be wirelessly transmitted into the respective EMR system.



Measures independently.

Makes patients independent.

he integration of the seca 287 ultrasonic measuring station into everyday practice has unbeatable advantages:

Revolutionary precise length measurements using seca high accuracy ultrasonic sensor technology

Simple and time-saving adjustment of the measurement settings via the touchscreen display

The keylock on the touchscreen display prevents unintended changes to the settings by the patient

The voice guidance for the entire measuring process significantly reduces the effort for the medical team

For reasons of discretion, the voice guidance as well as the display of the measured values can be switched off on the touchscreen display

An informational poster and a device sticker are included with purchase to simplify the automatic measurement even further, helping to decrease the burden on personnel

Diverse output options for the measurement results through voice output, visual display, printout, and connection to EMR

Fast, simple data handling and wireless transmission directly into EMR systems

Optional addition of a wireless printer or seca directprint connection possible

Durable product with incomparable seca quality

Fully automatic and fully flexible – with the multifunctional data output.





A wireless printer enables the results to be easily taken to the nurse or physician directly after measurina.

For a better patient consultation, it is possible to connect to the seca directprint.

The voice output that can be switched on or off is in CD quality.







The measured values on the display can be switched on or off and has a keylock.



Error-free, wireless and simple connection to EMR systems.



Technical specifications

Scale

• Capacity: 300 kg • Graduation: 50 g < 150 kg > 100 g Calibration class: • Dimensions (WxHxD): 434 x 2,270 x 466 mm • Tread (WxD): 430 x 365 mm • Net weight: 16.5 kg • Power supply: Power adapter • Data transmission: seca 360° wireless technology • Functions: TARE, pre-TARE, mother/child function, HOLD, Auto-HOLD, Auto-BMI, CLEAR, autoweighing range switch-over, adjustable damping, automatic switch-off, SEND/PRINT System compatible with: 360° wireless printer advanced seca 466, 360° wireless printer seca 465, seca analytics 115 software, seca emr flash 101 and seca directprint • Optional: Printer holder seca 481 for seca 465, printer holder seca 482 for seca 466

Length measurement

• Measuring range: 60-210 cm

- Graduation: 1 mm
- Ultrasound technology: 3 pairs of sensors
 - (3 receivers, 3 transmitters)
- Auto-calibration
- LED light in measuring head